Suggested Schedule of Work Tuesday 5th May - Friday 8th May 2nd Class Miss Carkill

Completed work can be submitted to the class teacher via the SeeSaw online platform. See email from school for further details regarding permissions/set up/features etc. This online platform will enable the class teacher to give individual feedback to each pupil on work completed. Pupils will not be able to see other pupils work. They will only be able to see/access their own work.

Subjec		Mon	Tue	Wed	Thu	Fri
τ		Bank Holiday				
Maths	Mental Maths		Week 31 Monday & Tuesday and Problem solving	Week 31 Wednesday and Problem Solving	Week 31 Thursday and Problem Solving	Week 31 Friday Test
	Tables		Revision +5, Practice out loud, in copy and using tables games on school website etc.	Revision +5, Practice out loud, in copy and using tables games on school website etc.	Revision +5, Practice out loud, in copy and using tables games on school website etc.	Complete test with adult at home OR complete assigned test on seesaw.

	Mathletics online Topic: Patterns		Topic: Patterns Complete daily teacher assigned Mathletics activities	Topic: Patterns Complete daily teacher assigned Mathletics activities	Topic: Patterns Complete daily teacher assigned Mathletics activities	Topic: Patterns Complete daily teacher assigned Mathletics activity and topic test
Subjec t	Book	Mon	Tues	Wed	Thurs	Fri
English	Spellbound		Learn Unit 27 Activity a, b & c	Learn Unit 27 Activity d & e	Learn Unit 27 Activity f, g+h	Complete test with adult at home. Or Complete assigned test on seesaw
	New Treasury for 2 nd class attached below		Read Octopus report. Upload recording of reading by Friday. Do Tuesday activities.	Read Octopus report. Do Wednesday activities	Read Octopus report. Do Thursday activities	Read Octopus report. Do Friday activities. Upload work to Seesaw
	Jolly Grammar		Pg 53 Proofreading a story		Pg 54 <are> /air/ sound</are>	

Art

Challenge

We're bringing our art OUTSIDE!!

Make a self portrait using flowers, grass, twigs, stones or anything else you can find. Look at these pictures for inspiration.





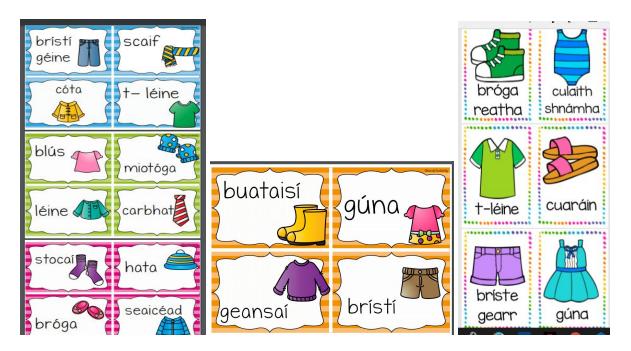
Other Curricular Areas,
Pupil's choice
Use some of the resources/links on the school website.
Try a range of the activities across different subject areas to learn a new skill, create a new piece of art etc.
Sample activities a pupil may choose to do:
Learn to Type.
Do the Lego 30 day challenge.
Map work identifying countries/capitals.

Gaeilge Practice

Gaeilge Practice

Ceard atá tú ag caitheamh? (What are you wearing?)

Ta orm



Céard a chaitheann tú nuair a bhíonn an aimsir té? (What do you wear when the weather is warm?)

Caithim (I wear)______.

Céard a chaitheann tú nuair a bhíonn an aimsir fuar?	What do you wear when the weather is
cold?)	
Caithim (I wear)	

2nd class reading

Week of Tuesday 5th of May to Friday 8th of May

Report Writing: Octopus Report

Work can be done on the sheets or into your copy

Octopuses are sea creatures. The Giant Octopus is the biggest octopus in the world.



What does it look like?

The Giant Octopus has two bulging eyes. It has eight arms called tentacles. Octopuses have no bones in their body so they can squeeze through tiny holes in rocks! The Giant Octopus can change the colour of its skin to hide from attackers.

Octopus size		
Most Giant Octopuses	5 metres long	
Biggest ever Giant Octopus	9 metres long	

What does it eat?

It eats crabs, shrimp, fish, squid, small sea creatures and other octopuses. It has suckers on its tentacles to catch food and pull food into its mouth. It also squirts an inky fluid from its body that makes shells open so the octopus can eat the tasty meal inside.

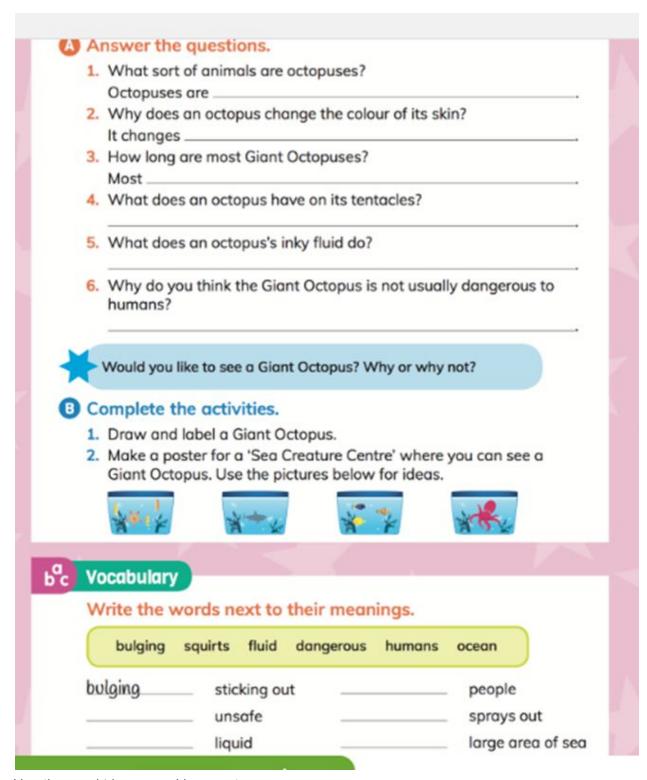
Where does it live?

It lives in the cold waters of the North Pacific Ocean.

Did you know?

The Giant Octopus is not usually dangerous to humans. While you might not like to meet one, its sting will not kill you.

Written work for Tuesday



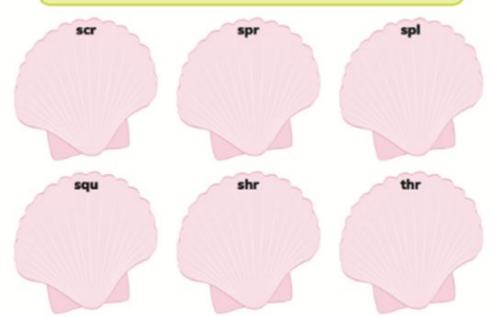
Use the word 'dangerous' in a sentence.

Work for Wednesday Phonics word work: Three-letter strings

Some words begin with these three-letter strings of consonants: scr spr spl squ shr thr
Examples: scrap, spread, splat, squid, shrimp, throw.

Write the words on the correct shells.

square screw split spring three scream shrink thrill squash splinter spray shrug



- B Write three-letter strings to complete the words.
 - 1. I need a needle and ____ ead to mend my dress.
 - Aidan's new kitten ____ atched his hand.
 - 3. Mia ___ inkled glitter on the card she was making.
 - 4. The mouse ___ eaked as it ran around its cage.
 - 5. Patrick ___ ugged his shoulders.
 - 6. The children enjoyed ____ ashing in the sea.

Written work for Thursday Grammar: Question marks and exclamation marks!

an ex	prising, funny clamation n ple: I can't b		nce ends wit	h	?!	1?
A Tick t	he sentenc	es with cor	rect punct	uation.		
1. Wh	en can we g	o again?				
2. It bi	t my foot?					
3. Tha	t's horrible!					
4. Wh	ere do you li	ve!				
5. Go	away!					
6. Wh	at do fish ea	it?				
4. I ha 5. Sit o 6. Wh	te sharks down right n o went to th	olking about low e Sea Life Ce ords and qu		irks.	-	2
	no Wi	nere Wh	at Wh	hen	Which	
W					20 47 TO	The state of
	do :	seahorses live	-		110	
1		seahorses live				7
1	do		_	1		N
1 2 3	do:has	starfish eat _	-			A

Work for Friday Reporting

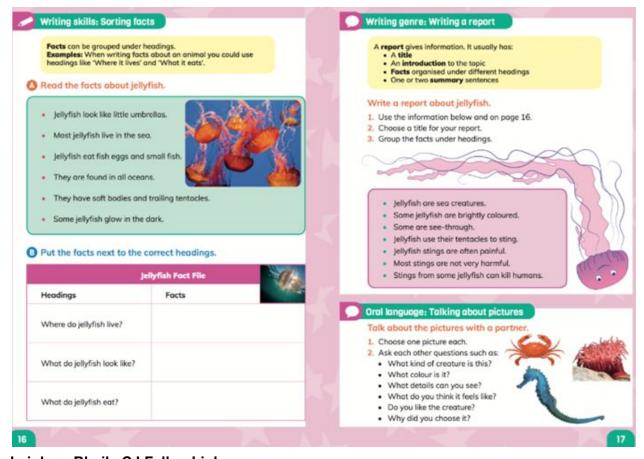
Read the facts about jellyfish below. You can either;

1. Write your report on jellyfish in your copy and take a photo to upload to see saw.

Or

2. Record yourself talking and reporting on jellyfish.

Whichever way you decide to report, you must give it a title, introduction, some facts and a summary!



Leigh sa Bhaile CJ Fallon Link:

CJ Fallon have made their online books available for everybody free of charge. https://my.cjfallon.ie/dashboard/student-resources.

Gaeilge Reading

