### Suggested Schedule of Work Tue May 11th to Fri May 15th Senior Infants Mrs E.O'Donoghue

Completed work can be submitted to the class teacher via the SeeSaw online platform. See email from school for further details regarding permissions/set up/features etc.

This online platform will enable the class teacher to give individual feedback to each pupil on work completed.

Pupils will not be able to see other pupils work. They will only be able to see/access their own work.

Monday	Tuesday	Wednesday	Thursday	Friday
Reader "I'm not scared".—Page 16 See bottom of page or Reading Zone on Folens website for the ebook.	Reader "I'm not scared".—Page 17 See bottom of page or Reading Zone on Folens website for the ebook.	Reader "I'm not scared".—Page 18 See bottom of page or Reading Zone on Folens website for the ebook.	Reader "I'm not scared".—Page 19 See bottom of page or Reading Zone on Folens website for the ebook.	Reader "I'm not scared".—Page 20 See bottom of page or Reading Zone on Folens website for the ebook.
Stop that dog Workbook— Page 11	Sounds in Action workbook Page 77	Ready to write workbook page 35	Stop that dog workbook page 12	News writing Write some sentences in a copy and draw the picture
Planet MathsBig bookpage 108— Learning about money	Planet maths Big book— -page 109 Learning about money	Planet MathsBig bookpage 110 Learning about money	Planet mathsBig bookpage 111 Learning about money	Planet MathsBig bookpage 112 Learning about money
Listen to and sing along with the Jolly Phonics letter and sound songs on youtube.	Explore with me workbookpage 36	Bua na Cainte workbookpage 38	Explore with me workbookpage 41	Bua na Cainte workbookpage 39

Weekly	1. Create a Drawing of a Barn Owl based on the following video tutorial which is
Challeng	hosted by <b>Don Conroy</b>
e	https://www.youtube.com/watch?v=RIr-LtOFkMM
	1. Listen to the birds songs on the video links below (Headphones helpful! (a) and
	see if they can learn to recognise some of the songs of common birds like the blackbird
	when you hear them while out in the garden/out walking.

Some Birds of Ireland 1 <a href="https://www.youtube.com/watch?v=IS5UvNXnAHg">https://www.youtube.com/watch?v=IS5UvNXnAHg</a>
Some Birds of Ireland 2 <a href="https://www.youtube.com/watch?v=j75UqHKkwY4">https://www.youtube.com/watch?v=j75UqHKkwY4</a>
(Make sure to take a photo of your/your family's creation and upload to your SeeSaw account).

Other Curricular Areas, Pupil's choice

Use some of the resources/links on the school website.

Try a range of the activities across different subject areas to learn

a new skill, create a new piece of art etc.

Sample activities a pupil may choose to do:

Learn to Type.

Do the Lego 30 day challenge.

Map work identifying countries/capitals.

#### Reading Zone Link Folens:

Folens have made their online books available for everybody free of charge.


Parents can follow the steps below to get access: Go to https://www.folensonline.ie/ and click register, Select Teacher, Fill in a username, email and password, For Roll Number use the code: Prim20

edcolearning.ie---for computer----useful for "Explore with me" workbook

Senior Infant Reader—"-I'm not scared"

Record yourself reading and upload to Seesaw (Audio only)

# Not Scared! - Senior Infants




They all go in.

'I am scared,' says Zack.

'You are little, Zack,' says Max.

'I am big and I am not scared.'



'Here we go!' says Dad.

'Look out! I see a monster,' says


Max.

Down goes Dad.

Down go Kitty and Zack.

16

## Not Scared! - Senior Infants



'Look out! Here is a big scarecrow,' says Max.

Down goes Dad.


Down go Kitty and Zack.

Max is having fun.

Dad, Kitty and Zack are scared. 'I am not scared at all!' says Max.

18

### Not Scared! - Senior Infants



'Look out! Here is a giant with a big red beard!' says Max. Down go Dad, Kitty and Zack. Dad, Kitty and Zack are scared. 'I am not scared at all!' says Max.